### **CDP SCORE REPORT - CLIMATE CHANGE 2023**



#### Sandvik AB

Region Europe

Country/Area Sweden

Questionnaire Capital goods

Activity Group Powered machinery

The CDP Score Report allows companies to understand their score and indicate which categories require attention to reach higher scoring levels. This enables companies to progress towards environmental stewardship through benchmarking and comparison with peers, in order to continuously improve their Climate Change governance. Investors will additionally receive a copy of the CDP Score Report upon request. For further feedback please contact your account manager or your key CDP contact.

#### Your CDP score

# C

#### Average performance





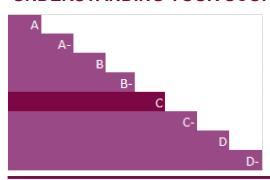


**Powered machinery** 

**Europe** 

Global Average

#### UNDERSTANDING YOUR SCORE REPORT



Sandvik AB received a C which is in the Awareness band. This is lower than the Europe regional average of B, and the same as the Powered machinery sector average of C.

Leadership (A/A-): Implementing current best practices

Management (B/B-): Taking coordinated action on climate issues

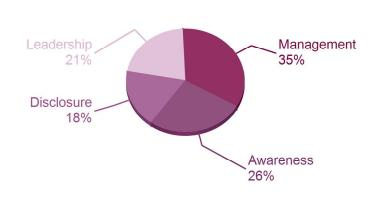
Awareness (C/C-): Knowledge of impacts on, and of, climate
issues

Disclosure (D/D-): Transparent about climate issues

#### **ACTIVITY GROUP PERFORMANCE**

**Powered machinery** 

Your company is amongst 26% of companies that reached Awareness level in your Activity Group.



A sample of A-list companies from your Activity Group:

Azbil Corporation

Danieli & C Officine Meccaniche S.p.A.

Ecolab Inc.

<sup>\*</sup>Please note that the peer group average scores are compiled with only investorrequested company scores

## **CDP SCORE REPORT - CLIMATE CHANGE 2023**



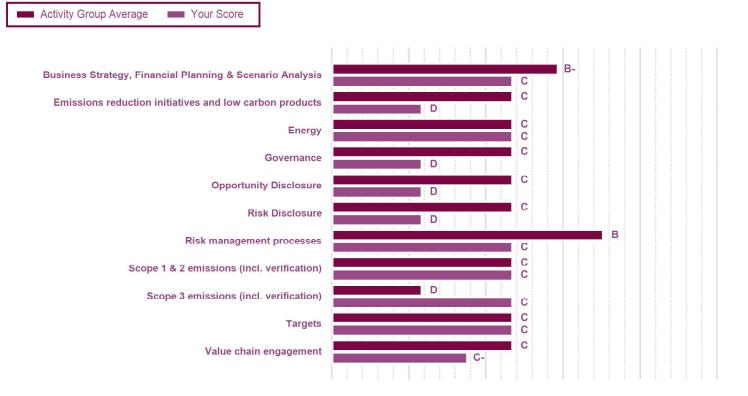
#### **CATEGORY SCORES**



If a company scored a C or below, they will not have been scored for Management or Leadership points (the dark purple line represents this).

Please download the 'CDP Scoring Introduction' for more information.

#### CATEGORY SCORES BENCHMARKING



Scenario analysis No, but we anticipate using qualitative and/or quantitative analysis in the next two years

Each category score in the bar chart represents the progression within each scoring level. Some categories have not been included for category score breakdown as either not enough questions feed into these categories to give a representative score or they are not scored at both Management and Leadership levels. Scoring categories are groupings of questions by topic. They are sub-groups of the 2023 questionnaire modules and are consistent across all sectors. Weighting applied to each category varies across sectors to highlight the areas most important to environmental stewardship in specific sectors.

To find out more about category weightings for each sector, please download the 'CDP Scoring Categories and Weighting' documents.